RANDWICK CITY COUNCIL

Environmental Le Community Consultation Report

23 January 2024



1300 722 542 randwick.nsw.gov.au

Contents

1.	Summary	3
2.	Community engagement strategy	4
	2.1. Background and objectives	4
	2.2. Consultation period	4
3.	Community engagement activities	5
	3.1. Ratepayer mailout	6
	3.2. Translated materials – letter and information booklet	6
	3.3. Dedicated consultation website	7
	3.4. Advertising	9
	3.5. Drop-in sessions and exhibition of documents	10
	3.6. Outdoor advertising	11
	3.7. Digital communications	12
	3.8. Social Media	12
	3.9. Videos and cinema advertising	13
4.	Consultation outcomes summary	14
5.	Telephone survey	15
	5.1. Background	15
	5.2. Methodology	15
	5.3. Sample Profile	15
	5.4. Results – overall	16
	5.5. Reasons for support level	16
6.	Ratepayer survey	18
	6.1. Background	18
	6.2. Results – overall	18
	6.3. Support for continuing levy – free text analysis	19
	6.4. Support for discontinuing levy – free text analysis	21
	6.5. Support for Environmental Levy projects	23
7.	Submissions summary	24
	Attachment – Ratepayer survey, letter and formation booklet	27
В.	Attachment – Submissions verbatim	32
C.	Attachment – Ratepayer survey free text	32

1. Summary

This section provides a summary of the community consultation outcomes of Council's ratepayer survey, telephone survey, information sessions and submissions received.

Consultation activity	Level of support	Participants	Summary and notes	Conducted by
Telephone survey	elephone survey 92% 750		A random and representative survey of Randwick City residents with +- 3.6% error margin. Surveys of this type are statistically considered a reliable indicator of community sentiment.	Micromex Research
Ratepayer survey	55%	7,639	Opt-in survey open to Randwick City ratepayers	WebSurvey
Submissions	46%	194	Submissions provide the opportunity for interested community members, groups and businesses to provide feedback.	Randwick Council
Drop-in sessions	NA	178	Nine drop-in sessions totalling 21 hours, attended by 178 attendees.	Randwick Council

Table: Executive summary of main consultation outcomes.

Key findings from the consultation:

- An extensive engagement program was undertaken using a wide range of channels including direct mail, outdoor advertising, social media, cinema advertising, electronic direct mail, media, print advertising, telephone survey, community survey, information packs and translated material.
- Based on the engagement program and high level of engagement and response, there is a good level of awareness of the proposal to continue and make permanent the Environmental Levy.
- Respondents show a good level of understanding of the proposed projects, costs and impact to rates.
- There is general community support for continuing and making permanent the Levy.
- Support for continuing the levy varies with slightly higher levels of support in the eastern part
 of the City including East Ward and Coogee and South Coogee, while there is slightly less

support in the western part of the City including West Ward and Kensington and Kingsford.

- While all proposed projects received some support from respondents, the most important projects for the community are:
 - o tree planting
 - o water management
 - o food waste
 - Coastal Walkway and
 - sustainability rebates

2. Community engagement strategy

2.1. Background and objectives

Randwick City Council is proposing to continue Council's Environmental Levy and make it permanent. The levy funds a range of sustainability initiatives across our City. The Levy has been in place since 2004 and was extended in 2009, 2014 and 2019. It is currently due to expire on 30 June 2024.

Randwick City Council conducted a comprehensive engagement program on the proposed continuation and permanency of the Environmental Levy. The goal was to engage openly and constructively with the Randwick City community about the levy, in line with Council's Community Engagement Strategy and meeting IPART's requirements for consulting with the community regarding a Special Rate Variation (SRV).

The objectives of the consultation were:

- To ensure the Randwick City community, residents and ratepayers are comprehensively informed about Council's proposal to continue and make permanent the Environmental Levy.
- To obtain a measure of community attitudes towards continuing to pay the Environmental Levy.
- To provide an opportunity for the community to input into their preferred programs and projects to be delivered as part of the Environmental Levy, should it continue.
- To communicate to the Randwick City community, residents and ratepayers what impact the Levy has had in its 20-year history.
- To determine levels of support and priorities for the proposed projects under the Environmental Levy.
- To ensure IPART's requirements for local councils applying for SRVs are met to a high standard, primarily around the requirements to deliver sufficient information and consultation with its community.

2.2. Consultation period

The consultation was open for 42 days from 7 November to 19 December 2023.

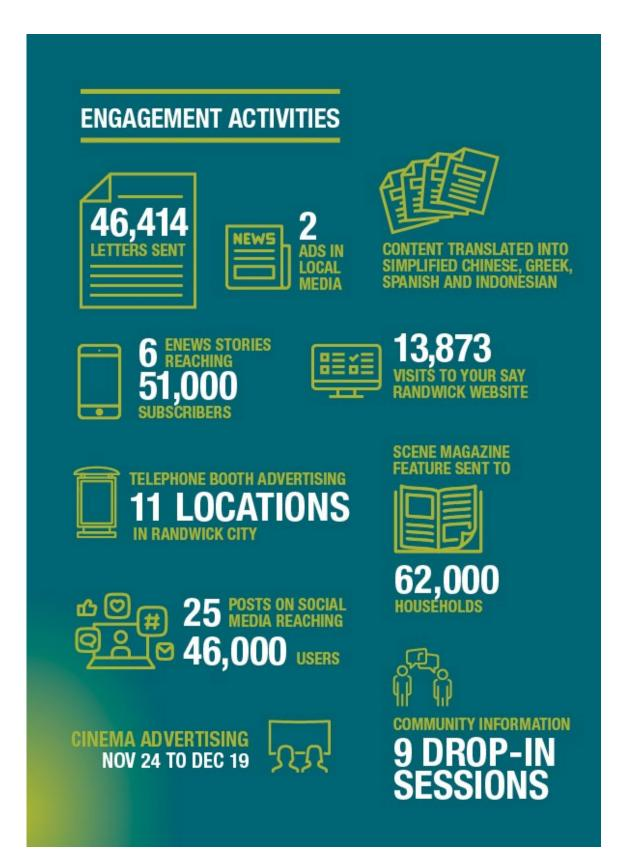
The community was asked to specify whether or not they supported the continuation of the Environmental Levy to make it permanent, and to identify the projects they felt were the most important. They were also given the opportunity to comment in general.

The information booklet and information sheets on key projects were available in hard copy at all Randwick City Council Libraries, at the Customer Service Centre and online at www.yoursay.randwick.nsw.gov.au/envirolevy2024

Using Randwick City Council's adopted Community Engagement Strategy which is modelled on the IAP2 Engagement Spectrum, this project is assessed as having a <u>higher level, City Wide impact</u>.

3. Community engagement activities

The engagement strategy included opportunities for public participation and employed targeted communications, using the following activities to facilitate community engagement.



3.1. Ratepayer mailout



Image: Letter, information booklet and survey sent to ever ratepayer in Randwick City

Letter from The Mayor, information booklet and reply paid survey (with online option) posted or emailed to every ratepayer in Randwick City (46,414).



3.2. Translated materials - letter and information booklet

Translated versions of the Mayor's Letter and Information Booklet were available in Simplified Chinese, Greek, Spanish and Indonesian by scanning the QR code on the ratepayers letter or downloading from the Your Say Randwick website.

3.3. Dedicated consultation website



Image: Your Say Randwick website

A dedicated Your Say Randwick website was created to help inform residents of the consultation, all the ways they could be involved, and/or to make a submission: www.yoursay.randwick.nsw.gov.au/envirolevy2024

A number of documents were available to download, including the information booklet sent to all ratepayers translated into Simplified Chinese, Greek, Spanish and Indonesian and project information sheets.

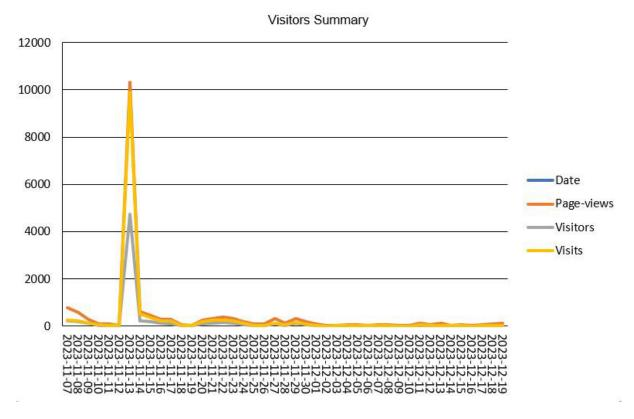
The website was launched on 7 November 2023 and was open for 42 days, closing 19 December 2023.

During this time, the site experienced the following:

- 13,873 visits to the Your Say Randwick webpage
- 12,766 document downloads

Document	Downloads
Information Booklet	226
Project information sheets (14 projects)	294
Impact on rates information sheet "What the levy will cost you"	65
Greek translation - Mayor's Letter and Booklet	3,085
Indonesian translation - Mayor's Letter and Booklet	3,076
Simplified Chinese translation - Mayor's Letter and Booklet	3,023
Spanish translation – Mayor's Letter and Booklet	2,997

Table: Documents downloaded via consultation website.



Graph: Visitation to the Your Say Randwick website.

There was very high visitation to the website that primarily occurred on 13 November 2023 and subsequent days.

This correlates with the emailing of the digital version of the survey and Mayor's letter to approximately 14,000 ratepayers who elect to receive their rates digitally. The Mayor's letter included QR codes to directly view the translated material.

3.4. Advertising




Image: Full page advertisement in Eastern Suburbs Life November 2023 edition, p15




Image: Double page advertisement in The Beast December 2023 edition, pps 4-5



Image: Feature story in Randwick Council's SCENE magazine summer 2023/24 edition

Full page advertisement in local newspaper *Eastern Suburbs Life* November 2023 edition and Double page advertisement in local magazine *The Beast* December 2023 edition.

Feature story in Randwick City Council's SCENE magazine summer 2023/24 edition distributed to 62,000 households.

3.5. Drop-in sessions and exhibition of documents



Image: Drop-in session and information display at Margaret Martin Library

Drop-in sessions

Council held **nine** drop-in sessions, totalling **21 hours** talking with 178 residents at locations across Randwick City:

- 14-16 Nov, 12-2pm daily, Margaret Martin Library, Royal Randwick Shopping Centre
- 21-22 Nov, 12-2pm daily, Pacific Square, Anzac Parade, Maroubra Junction
- 23 Nov, 5-8pm, Pacific Square, Anzac Parade, Maroubra Junction
- 2 Dec, 9-11am Kensington Community Centre
- 3 December, 10am 2pm, Best Gift Market, Coogee Beach

Approximately 178 residents attended the sessions, the most popular drop-in being the Best Gift Market at Coogee.

The drop-ins were designed to inform residents about the Environmental Levy; what it has funded over the past 20 years, proposed future projects, and how the levy will impact on their rates.

The sessions were facilitated by Council's Sustainability, Rates and Communications teams.

Exhibition of documents

Council publicly exhibited printed versions of the Environmental Levy and Updated Long Term Financial Plan at the following locations:

- Randwick Council Administration Building, Randwick
- Lionel Bowen Library, Maroubra
- Margaret Martin Library, Randwick
- Malabar Community Library, Matraville

3.6. Outdoor advertising





Image: Outdoor signage, Avoca Street Randwick

Outdoor advertising on telephone booths at 11 locations in Randwick City.

3.7. Digital communications

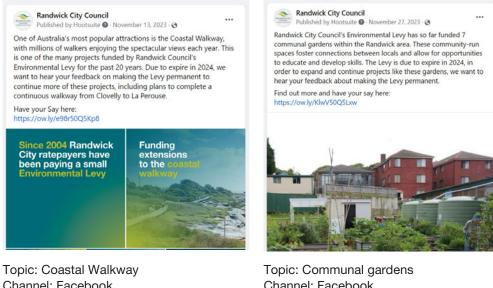


Image: Randwick eNews 8 November 2023 Ima

Image: Randwick eNews 15 November 2023

Weekly content in Council's Randwick eNews email to 51,000 subscribers throughout the consultation period (8, 15, 22, 29 Nov and 6, 13 December 2023), content in Council's Sustainability Newsletter December 2023 edition, and media release issued 7 November 2023 and published on <u>Council's website</u>

3.8. Social Media



Topic: Coastal Walkway Channel: Facebook Reach: 6.4K Engagement: 50 reactions, 46 comments Topic: Communal gardens Channel: Facebook Reach: 6.1K Engagement: 76 reactions, 72 comments

Comprehensive social media campaign across Facebook and Instagram with 25 posts reaching 46,000 users and posts on Council's Facebook, Instagram and X (formerly Twitter) accounts.

This content included videos, images and animated GIFs aimed at informing the broader Randwick City community about the levy, proposed projects and encouraging feedback.

3.9. Videos and cinema advertising





RandwickCouncil Analytics Edit vie

☆ 4 ⑦ ゆ Share など Promote …



Video

Name: Environmental Levy explainer Purpose: Clearly communicate the financial impact of continuing or discontinuing the levy. Length: 2:20 Views: 449 <u>Watch on Youtube</u>

Video

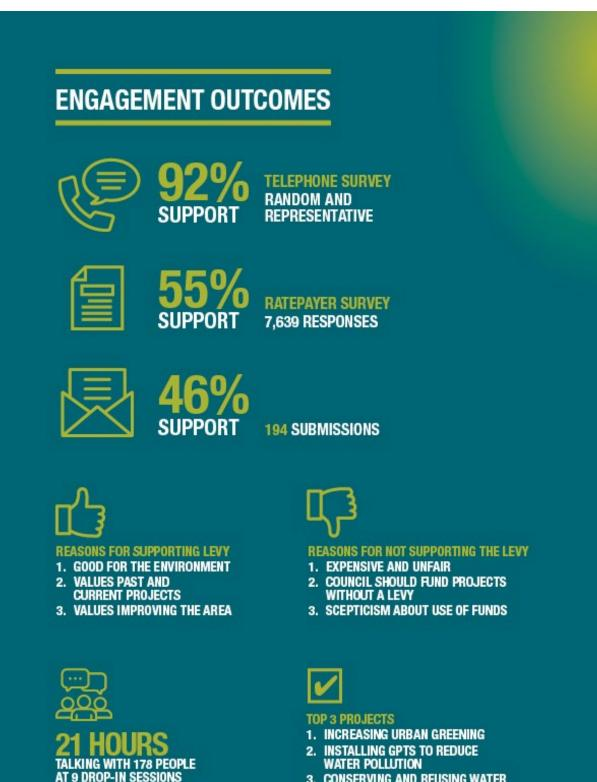
Name: Sustaining Our City since 2004 Purpose: Communicating the Environmental Levy's achievements since 2004. Length: 2:25 Views: 462 <u>Watch on Youtube</u>

Cinema advertisement

Name: Sustaining Our City since 2004 Purpose: Communicating the Environmental Levy's achievements since 2004. Length: 30s Views: Played at every movie screening at Randwick Ritz 24 Nov – 19 Dec 2023. <u>Watch on Youtube</u>

Council produced a <u>2-minute Explainer Video</u> promoted on Council's website, Your Say Randwick, digital display screens at all libraries and customer service centre, and on social media communicating the financial impact and options of the levy, as well as a cinema advertising campaign at Randwick Ritz Cinema from November 24 to December 19.

4. Consultation outcomes summary



3. CONSERVING AND REUSING WATER

5. Telephone survey

5.1. Background

In October and November 2023, Randwick Council engaged independent research agency Micromex Research to conduct a random telephone survey with residents living in the Randwick LGA.

The survey aimed to:

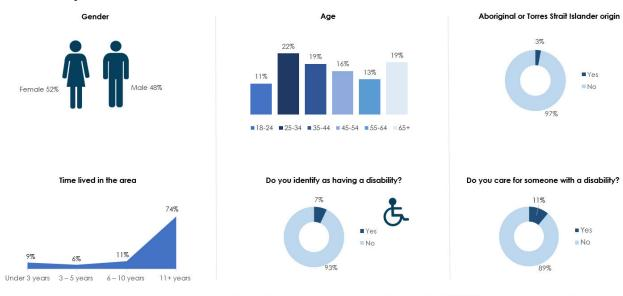
- Identify the community's overall level of satisfaction with Council performance and quality of life living in Randwick
- Assess and establish the community's priorities, level of agreement with statements and satisfaction in relation to Council activities, services, and facilities
- Explore resident experiences contacting Council, and accessing information about Council services and facilities
- Identify the residents' awareness and support of the Environmental Levy in the Randwick
 area

5.2. Methodology

A total of 750 resident interviews were completed. 713 of the 750 respondents were chosen by means of a computer based random selection process using the Australian marketing lists, Sample Pages, List Brokers and Lead Lists. The remaining 37 respondents were 'number harvested' via face-to-face intercept at several locations around the Randwick LGA; Woolworths Matraville, Pacific Square Maroubra, UNSW/UNSW Anzac Pde Light rail station Randwick, and Corner of Perouse Road and St Pauls St near the restaurants Randwick.

A sample size of 750 residents provides a maximum sampling error of plus or minus 3.6% at 95% confidence. This means that if the survey was replicated with a new universe of N=750 residents, 19 times out of 20 we would expect to see the same results, i.e. +/- 3.6%.

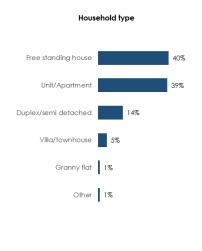
For the ratepayer survey the greatest margin of error is 3.6%. This means, for example, that an answer such as 'yes' (50%) to a question could vary from 46.4% to 53.6%.



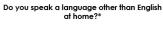
5.3. Sample Profile

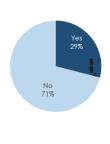
Base: N = 750

The sample was weighted by age and gender to reflect the 2021 ABS Census data for Randwick Council area.



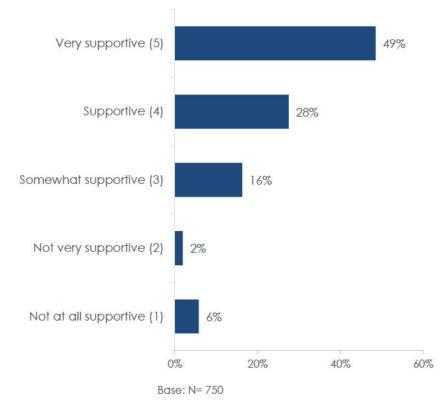
Subur	b
Suburb	%
Maroubra	26%
Randwick	23%
Coogee	10%
Kingsford	9%
Kensington	6%
Matraville	6%
South Coogee	5%
Clovelly	4%
Little Bay	3%
Malabar	3%
Chifley	2%
La Perouse	1%
Phillip Bay	1%





Base: N = 750

The sample was weighted by age and gender to reflect the 2021 ABS Census data for Randwick Council area.



5.4. Results – overall

Graph: Summary of results for telephone survey. Source: Micromex Research

The above graph shows that of the 750 people interviewed in the telephone survey, 92% were at least somewhat supportive of the proposal to continue the Environmental Levy.

5.5. Reasons for support level

76% of residents were supportive/very supportive of the proposal. The main reasons for being supportive were about the importance of the protection of the environment, affordable Levy, and responsibility for environmental preservation.

Only 8% of respondents were not supportive of the proposal, which are mainly owed to the cost of the levy and/or other necessary improvement outside of environmental projects.

Supportive/Very supportive (76%)	N=570	Total %	Somewhat supportive (16%)	N=122	Total %
Supportive of environmental projects and protection of the environment	47%	36%	Lack of knowledge or details about the levy	25%	4%
Importance of the environment and these projects to the local community		23%	Supportive of environmental projects and protection of the environment	16%	3%
Levy is AFFORDABLE for the services/facilities provided	11%	8%	Opposition to the levy due to cost	15%	2%
Responsibility for environmental preservation and maintenance	11%	8%	Affordability and cost of the levy	11%	2%
Not at all supportive/not very supportive (8%)	N=58	Total %			
Opposition to the levy due to cost	34%	3%			
Council/the Government should pay for environmental initiatives	20%	2%			
Some environmental projects are not needed/disagree with some projects	15%	1%			
Council needs to be more transparent about where funding is used	14%	1%			
Need improvements to other services/facilities outside of the	12%	1%			

Tables: Reasons for support level. Source: Micromex Research

environmental projects

6. Ratepayer survey

6.1. Background

Randwick City Council mailed a letter, information booklet, survey and reply paid envelope to every ratepayer (46,414 total including 31,571 printed notices and 14,843 emails) in mid-November 2023. The purpose of the mailout was to inform ratepayers of the SRV proposal and to obtain the views of the community on the levy and levy projects.

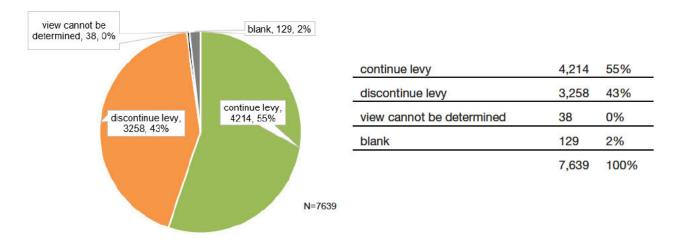
Ratepayers could elect to return the completed survey via the free reply paid envelope or complete the survey online using a supplied QR code and unique login details.

Randwick Council engaged WebSurvey – a specialist Australian research firm – to scan and data enter returned postal surveys as well as host the online survey.

Survey responses were accepted up until close of business 19 December 2023.

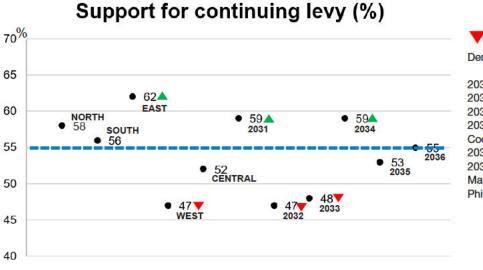
6.2. Results - overall

In total 7,639 completed surveys were returned by ratepayers. There was a fairly even split between surveys being completed online (51%) and via reply paid mail (49%).



Graph: Overall results for continuing Environmental Levy

There was a majority support (55%) for the levy to continue, while 43% of respondents opposed the levy continuing. Two per cent (2%) of responses could be not categorised as they were either blank or the text response was not sufficient to determine the respondent's view.



Denotes significant variation

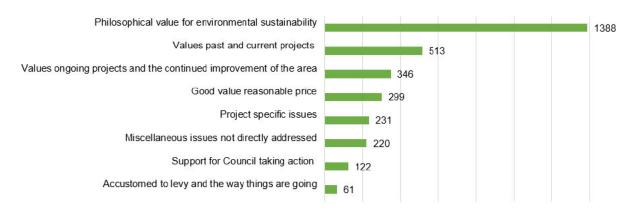
2031 = Randwick, Clovelly 2032 = Kingsford 2033 = Kensington 2034 = Coogee, South Coogee 2035 = Maroubra 2036 = Matraville, Little Bay, Malabar, Chifley, La Perouse, Phillip Bay.

Graph: Level of support by Ward and suburb

		By Ward						By postcode				
	All	North	South	East	West	Central	2031	2032	2033	2034	2035	2036
continue levy	55%	58%	56%	62% 🔺	47%▼	52%	59%	47%▼	48%▼	59%	5 3%	55%
discontinue levy	43%	40%	41%	35%▼	52%▲	46%	39%▼	52%	51%	38%▼	45%	42%

Support for the levy is strongest in East Ward (62%) and the suburbs of Randwick and Clovelly (59%) and Coogee and South Coogee (59%). Support is relativley less in West Ward (47%) and the suburbs of Kingsford (47%) and Kensington (48%).

6.3. Support for continuing levy - free text analysis



Graph: Ratepayer survey - Categorisation of free text comments of those supportive of levy

Philosophical value for environmental sustainability (1388 mentions)

Respondents who have been categorised under this reason code generally refer to the importance of the environment for both current and future generations often citing that they feel it's everyone's responsibility to chip in to ensure a sustainable future for the greater Randwick area.

Commonly used phrases:

- "Environment is important"
- "Everyone's responsibility to look after environment"
- "Improve the environment"
- "Happy to support the environment"

Quotes that typify this reason code:

"Must preserve environment for future generations."

2. Values past and current projects (513 mentions)

Respondents who have been categorised under this reason code generally refer to the current or past projects undertaken by Randwick Council they've seen come to fruition, and the benefits of aforementioned projects to both them personally and the community as a whole.

Commonly used phrases:

- "Council has done a good job"
- "Noticed the improvements"
- "Don't want these projects to be delayed"

Quotes that typify this reason code are:

- "Believe in the work being done"
- "I have seen progress in these projects and don't want them to stop"

3. Values ongoing projects and the continued improvement of the area (346 mentions)

Respondents who have been categorised under this reason code generally refer to philosophically believing that constantly improving the local environment through a variety of projects and initiatives holds great value to them personally and the community as a whole.

Commonly used phrases:

- "Believe in improving my community"
- "Support environmental causes being funded by Levy"
- "levy making positive difference"

4. Good value reasonable price (299 mentions)

Respondents categorised under this reason code tend to refer to feeling the cost of the levy is reasonable and inexpensive.

Commonly used phrases:

- "Environment is worth the cost"
- "Not much to pay"
- "Low cost if we all contribute"

5. Project specific issues (231 mentions)

Respondents categorised under this reason code support the levy, but generally refer to issues they have with specific projects.

Commonly used phrases:

- "Cycleway is unnecessary"
- "Cutting down trees for cycleway is wasteful and unwanted"
- "Support the coastal walkway"
- "Keep our beaches and water clean"

6. Miscellaneous issues not directly addressed (220 mentions)

Respondents categorised under this reason code are supportive but refer to various issues they have with local government and the community but don't refer to a specific project or a reason that does not align with any other theme.

Commonly used phrases:

- "Sceptical about council's use of funds"
- "Council's support of developers runs adverse to environmental projects."
- "No more high rise developments"

7. Support for Council taking action (122 mentions)

Respondents categorised under this reason code refer to feeling other levels of government don't do enough for the environment and appreciate Council taking responsibility for local environment and reducing emissions and pollutants.

Commonly used phrases:

- "Appreciate local council taking responsibility"
- "Local Council does a good job"
- "Federal and state government dropping the ball"

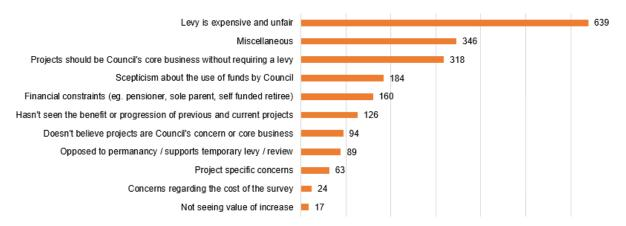
8. Accustomed to levy and the way things are going (61 mentions)

Respondents classified with this reason code generally refer to being accustomed or content with the levy and subsequent projects.

Commonly used phrases:

- "Satisfied with works"
- "Used to paying the levy"
- "Good for community"
- "Levy is worthwhile"

6.4. Support for discontinuing levy – free text analysis



Graph: Ratepayer survey - Categorisation of free text comments of those not supportive of levy

1. Levy is expensive and unfair (639 mentions)

Respondents classified with this reason code generally refer to non-specific financial restraints or claim the levy is unfair for a wide variety of reasons.

Commonly used phrases:

- "Financial reasons"
- "Need a break"
- "Rate reduction"

Quotes that typify this reason code are: - "Can't have SRV and this levy at the same time."

2. Miscellaneous (346 mentions)

Respondents classified under this reason code has miscellaneous issues or comments.

Quotes that typify this reason code are:

- "I choose not to."
- "You are too far to the left."
- "Climate change not real."

3. Projects should be Council's core business without requiring a levy (318 mentions)

Respondents classified with this reason code generally refer to feeling the council should be providing these projects and services within the core budget, not with a levy.

Commonly used phrases:

- "Pay enough rates"
- "Fund from normal rates"
- "reduce administration costs"

Quotes that typify this reason code are:

- "This service should be something that the council does and pays for, without a levy."

- "Increased dwellings and high rises approved by council can afford to continue the same direction without the levy."

4. Scepticism about the use of funds by Council (184 mentions)

Respondents classified with this reason code exhibit a general suspicion of the use of funds by Council or government in general.

Commonly used phrases:

- "Waste of money"
- "Rates are too high" (noticeably frequently used phrase)
- "We pay enough"
- "No transparency"

5. Financial constraints (eg. pensioner, sole parent, self funded retiree) (160 mentions)

Respondents classified with this reason code generally refer to specific financial constraints such as being a pensioner, sole parent or self funded retiree etc.

Commonly used phrases:

- "Only income is the pension." (noticeably frequently used phrase)

- "Single parent"
- "Struggling to make ends meet"

6. Hasn't seen the benefit or progression of previous and current projects (126 mentions)

Respondents classified under this reason code claim to not see the progression or benefit of the undertaken projects.

Quotes that typify this reason code are:

- "We never asked for it in the first place and Coogee beach still a sewer"
- "Honestly never seen any of those environmental programs been implemented"
- "Overpaid yet underperforming"

7. Doesn't believe projects are Council's concern or part of their core business (94 mentions)

Respondents classified with this reason code generally refer to feeling the council has more pressing concerns and these matters are better left to higher jurisdictions of government (state or federal).

Commonly used phrases:

- "Just pick up my rubbish"
- "Just stick to core business"

8. Opposed to permanency / supports temporary levy / review (89 mentions)

These respondents expressed concern about the proposal to make the levy permanent. Some cited the lack of accountability and others mentioned they would have supported the levy if it was for a set

period rather permanent. A further 20 respondents who supported the levy also raised concern about its permanency.

Quotes that typify this reason code are:

- "Would have opted for option 1 except that the proposed levy is permanent."

- "Cost of living crisis! Don't want it permanent at this stage."

- "I want to continue the environmental levy but not make it permanent. I want the levy reviewed every five years."

9. Project specific concerns (63 mentions)

Respondents classified under this reason code have projects specific concerns.

Commonly used phrases:

- "I do not agree with removing the trees along Bundock St."
- "Cycleway a waste of money."
- "Coastal walkway is good enough."

10. Concerns regarding the cost of the survey (24 mentions)

Respondents classified under this reason code generally had concerns regarding the cost of the survey.

Quotes that typify this reason code are:

- "If council cut back on colourful multi page self promoting booklets they could use this to do all their "feel good" projects."

- "The cost to the ratepayers or the paperwork is also environmentally irresponsible and costly."

11. Not seeing value of increase (17 mentions)

Respondents classified under this reason code refer to not seeing the value of the increase to them personally or for the community as a whole

Commonly used phrases:

- "Do not see value"
- "No benefit"

Quotes that typify this reason code are:

- "Happy with current environment"

- "These programmes will not make any difference"

6.5. Support for Environmental Levy projects

Survey respondents who supported the Levy continuing were asked to nominate the most important projects to them from a list of 11 proposed projects. Participants were encouraged to select three or more projects.

Rank	Project	Selections
1	Increase urban greening and tree canopy to reduce urban heat island effect	3278
2	Installing more Gross Pollutant Traps to reduce water pollution	2618
3	Conserving and reusing water	2569
4	Urban greening and upkeep of coastal, town centres and residential areas	2520
5	Reducing food waste and promote the circular economy	2329
6	Completing the Coastal Walkway and whale watching platforms	2231
7	Community renewables and sustainability rebates for households	2111

Rank	Project	Selections
8	Community gardens	1435
9	EV charging	1390
10	Cycling infrastructure	1252
11	Community workshops, programs and events such as the Eco-Living Festival	645

Table: Results from Ratepayer Survey question about most important projects, ranked by total number of selections.

While all proposed projects received some support from respondents, the most important projects for the majority of the community focus on tree planting, water management, food waste, Coastal Walkway and sustainability rebates.

7. Submissions summary

Randwick Council actively encouraged the community throughout November and December 2023 to tell Council what they thought about continuing the levy.

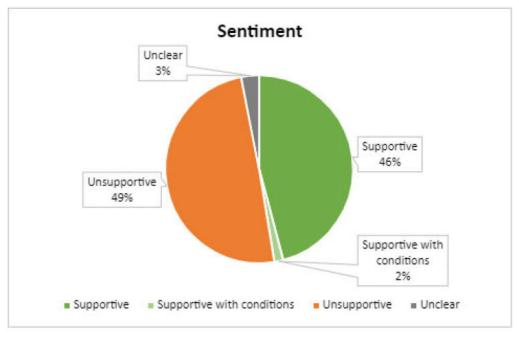
In addition to specific engagement activities such as the ratepayer survey and telephone survey, Council welcomed submissions via its consultation website and via letter and email.

In total 194 submissions were received. Of these submissions, 81% were received through Council's Your Say Randwick consultation website and 19% were via email.

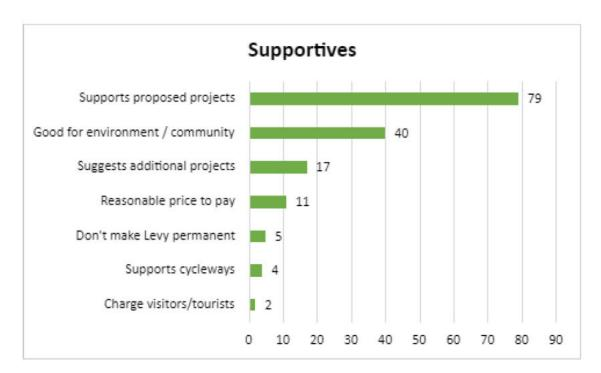
Submissions may have come from ratepayers, businesses, community groups and renters.

Some people may have lodged a submission as well as completing the ratepayer survey.

Of the 194 submissions received 89 were in favour of continuing the levy, 3 were supportive with conditions, 96 did not want to continue the levy, and 6 were unclear.



Graph: Sentiment of submission



Graph: Reasons for supporting the levy

Examples of submissions supportive of continuing levy

I strongly support the proposed permanent continuation of the Environmental Levy. What has been achieved so far with such a small weekly contribution by ratepayers proves its value.

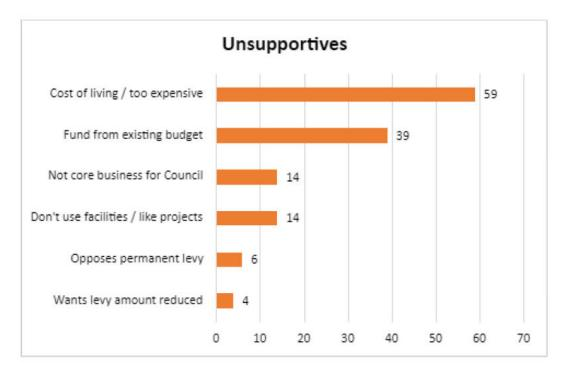
This is the kind of initiative that is an essential first step in ensuring livability, sustainability, and quality of life for generations to come. Randwick needs to continue its position as a leader in taking our environmental needs and challenges seriously.

Very much in favour of keeping the environmental levy! We need to do everything we can to help conserve our environment!

The environmental levy has been fantastic and funded a range of initiatives that we are very proud to have in our local area, making a practical difference for our communities. I hope the levy will be made permanent (I thought it already was!).

Its a very small amount for the long lasting benefits to the community and accessible to the majority

I think the Environmental Levy is an excellent Council initiative. It enables Council to fund and support a range of initiatives to make life...more sustainable...healthier and happier for all its residents.



Graph: Reasons for not supporting the levy

Examples of submissions opposed to continuing levy

Please consider the current economic situation and the cost of living crisis residents are experiencing. The Levy should be discontinued for the time being. If you stick to core business you may still be able to spend on environmental issues from rates.

If I have to choose between paying the environmental levy forever or not at all, I say not at all, given the cost of living crisis. Which is a shame, as I can see that RCC has done a lot of good things with the Enviro Levy

Why a separate levy? Just factor the 'levy' amount into annual council rates and allocate that amount to the 'Environment Levy' budget.

I don't believe environment should be a special charge but something already covered by the high rates and taxes we pay. It's up to the Council to reallocate funds and reduce funding in another area if necessary to take care of environmental needs.

I can barely afford to pay my rates now. Unless you introduce a reduction in rates for pensioners and those on low incomes I'd vote no. I'm for the levy in principle.

Sustainability projects should be central to the Council's daily business. It should not be an optional add on.

See Attachment for all submissions.

A. Attachment – Ratepayer survey, letter and information booklet

Environmental Levy Ratepayer survey

RE: Your property - [insert location address]

To have your say, please consider one of the following two survey options below:



Complete the survey online Scan this QR code or visit http://begin.ws/ cf3d14a1-c55f-43e4-afb6-e130fa4d5bd8



If you complete the survey online using the above link or QR code DO NOT complete the survey below. If you complete both the online and paper versions, we may not be able to accept your survey response. Please take the time to review the information booklet about the Environmental Levy included in this pack to help you provide your feedback.

Q1. Which option do you prefer?


Option 1: Continue Levy

Under this option, ratepayers continue paying an Environmental Levy of approximately \$101p.a. for the average ratepayer and it is made permanent. The levy will fund important sustainability improvements and projects.

Option 2: Discontinue Levy

Under this option the Environmental Levy would be discontinued and the average residential ratepayer would receive a reduction on their rates of approximately \$101p.a. Without the levy, Council will have to cancel, reduce or delay many sustainability projects.

Q2. Why have you chosen this option?





Q3. If you support the Levy continuing, please tick the projects that are most important to you (select 3 or more).

OR

Return the paper survey

(no stamp required).

Complete this paper survey

and return it to Council using the Reply Paid envelope

Increase urban greening and tree canopy to reduce urban heat island effect	
Community renewables and sustainability rebates for households	
Installing more Gross Pollutant Traps to reduce water pollution	
Completing the Coastal Walkway and whale watching platforms	
Community gardens	
Cycling infrastructure	
EV charging	
Community workshops, programs and events such as the Eco-Living Festival	
Reducing food waste and promote the circular economy	
Conserving and reusing water	
Urban greening and upkeep of coastal, town centres and residential areas	

How to return this form

If you've completed the paper survey above, please mail it to us using the enclosed reply paid envelope. No stamp is required. If you do not have a reply paid envelope, please address it to: Randwick Council Community Feedback, Reply Paid 89388, Randwick NSW 2031. No stamp is required. Your completed survey needs to be received by **5pm Tuesday 19 December 2023**.



Randwick City Council 30 Frances Street Randwick NSW 2031 Phone 1300 722 542 ABN: council@randwick.nsw.gov.au www.randwick.nsw.gov.au Follow us



[ratepayer address 1] [ratepayer address 2] [ratepayer address 3]

Monday 6 November 2023

Dear [insert name]

RE: Your property - [insert location address]

Randwick, leading the way on sustainability and the environment

Twenty years ago, Randwick Council introduced one of the most innovative and progressive initiatives ever seen in local government.

We called it Sustaining our City – a small environmental levy paid by ratepayers as part of annual rates for sustainability improvements in Randwick City.

Because of the levy we have been able to save households \$1M annually on your energy bills through sustainability rebates, use 100% solar for Council buildings and streetlights and build 12km of Coastal Walkway including the Malabar Headland Western Escarpment.

Each five-year period (2009, 2014 and 2019) we have gone back to our community seeking your feedback on continuing the levy. Given the positive impact and popularity of the program, we are now proposing to make the Environmental Levy permanent.

While the levy has achieved a lot to date, more work is needed to protect our beaches, complete the Coastal Walkway and take meaningful action to address climate change by switching to renewables, conserving water and increasing our urban tree canopy coverage.

With the current levy due to expire on 30 June 2024, I'm writing to seek your feedback on continuing the Environmental Levy into the future.

I know that the cost of living is putting pressure on households. But the cost of not taking action on avoiding waste, protecting our beaches and addressing climate change will cost us and our children more in the future.

For around 28c a day or \$1.95 a week, I believe continuing our Environmental Levy is the right thing to do for our residents and families, now and into the future.

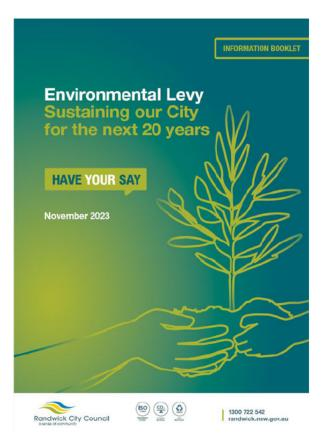
Included with this letter is a detailed booklet explaining the pros and cons of continuing and stopping the levy. Please read this carefully.

I thank you for taking the time to read this information and welcome your feedback to help us decide the best way forward for our community.

Yours sincerely



Mayor of Randwick





Sustaining our City for the next 20 years

asy to forget he It's sometimes a City in 20 years.

2004 is etched in my mind as it was about this time that my husband and I made the decision to settle in Maroubra in Randwick City and raise our family here. We many people, we loved the location, the coastal nvironment and the sense of community.

Concidentally, it was also the same year that Randwick Council – long before I was elected to Council – mbarked on its ambitious Sustaining our City program

the time sustainability was still seen as 'optional'-nething nice to have. But our community embrace na agroud that paying a little extin to improve wate willy at our beaches, reduce energy consumption ar kd waste was worth it. e was worken in... ears we've gone back to you and asked ack on continuing the levy and each tim our community has supported the levy.

For around 28c a day or \$1.95 a week, the Sustaining our City Environmental Lavy represents excellent value for what we've been able to deliver for our community.

waxway – including rein ir Headland for the first tin hich has been and the first tin

take a law minules to read this bo me important information about wh . It is important for you to have you

Councillor Philipa Vetch Mayor of Rantwick



About the Environm ental Levy Since 2004, Randwick Council's sustainability initiatives and environmental improvements have been funded by an Environmental Levy. The levy has five key priority areas:

Environmenta Lov, I ne wily has the key j - Consenving our coast - Tackling climate change - Protecting biodiversity - Reducing consumption of resources - Community engagement and education

PROJECT HIGHLIGHT WASTEWATER REUSE

After the drought conditions of 2006, Council comm an extensive investment in water neuse encompass rainwater, stormwater, borewater and other wastewa mently 25 parks and playing fil rigated with treated stormwate These capture, treatment and re-use sys conservatively saving Council in the order to 450 million litree of potable water each

They also provide upwards of 60 percent of all of Council's operational water use - not just for imig but tollet flashing in public tollets.

This provides financial savings of about \$1.1M each year in water costs.

Over approximately 15 years of Environmental Lev investment in stormwater and wastawater re-use, has saived in the order of 6,000ML and \$15 million costs. That's more than the equivalent water in 1,6

Recognition for Environmental Levy

Randwick Council's Sustaining or City Environmental Levy program has won 74 awards since 2004. hese include the Local Govern ISW Excellence Awards, Excel ards, Local

Plant With Us

ENVIRONMENTAL LEVY HIGHLIGHTS 2004-2024

12km <u>í</u>k

m 38





Moree, Hillston & Nevertire

16

7.800



eeene

PROJECT HI	Holping	MEETING OUR CLIMATE CHANGE TARGETS The Environmental Lwy is critical to help mer Council's commitments on climate change. EMISSIONS
		Reduction is generalbouw missions across Randw City by 2000 – but applies to 100% reduction is an elimination of the second LOA is a children gir lange and means and Pakie P Vargers are samed applicable and pakie P Vargers are samed applicable and pakie P Vargers are samed applicable and pakie P Vargers are samed applicable and pakie P Vargers are samed applicabl
helping househol and water saving own homes by of household in reba	vick Council has been ds implement energy improvements in their fering up to \$5,000 per ates.	LGA-wide greenhouse gas emissions are down at past time years and Councils own emissions have 42% over the same timeframe. 100% of council's have been supplied by renewable solar energy sin WATER
FUNDING AREA Climate and resilience	SUSTAINABLITY PROVIDED REBATE TO DATE Rooflop solar Installations 551	30% Reduction in the consumption of water across Randwick City per capita by 2030, from a 2017 baseline.
BUDGET \$5.5M TIMEFRAME 2024-29 LOCATION	Solar bellery storage 85 Electric whick chargers 72 LED lighting upgrades 65 instation instatis 69	How WE'RE TRACKING Randwick Council is bailing by example when it is conservation with 350 to 450 million litres of drink every year through stormwater re-use and treatment installed as part of our environmental levy across and playing fields. The parkland threathores of Co- Maroutine Basch are now instalted by 100% recey.
LGA-wide STATUS Commenced	Healpump holwater 47 replacement 47	TREES
2020; ongoing	Energy assessments 28 Rainwater tank 22 Installations 22	40% Council's target tree canopy coverage for Council managed land by 2040.
In September 2023 Randvick Council provided its 1000th Sostainability Relate for a lamily in Merculma Installing solar panels. The otha funding meant they could stretch their bodget to also install a	Coaldop replacement (induction for gain) 22 Solar system health clock 16 Energy efficient pool pumps 15 Waterfit upgrades din 15	Now WE'RE TRACKING Council is accelerating its free planting through a including Plant WHI to which saw 4,400 establis 28,000 understorey shrulds, grasses and goundo 2022 and 2023. An additional 2,000 advanced to in 2023 and 2024 as part of a State Government planning controls sequed devisionment on private
budget to also restall a solar ballery system.	Waterlix upgrades (in conjunction with Sydney 8 Water Waterlix program)	more trees. As an inner-city council with limited la our cancpy from 17% to 40% represents a challe continuing to tackle.



same timeframe.

cycling of taking power tempore. LGA-wide greenhouse gas emissions are down about 12% ov past few years and Council's own emissions have been slashe 42% over the same timetame. 100% of Council's electricity in have been supplied by renewable solar energy since 2022.



HOW WE'RE TRA CKING ncil is leading by example when it comes to water Bandwick Council Is leading by example when it corres to or conservation with 350 to 450 million itsree of drinking water s overy year through stormwater on-use and treatment system installed as part of our environmental levy across 25 of our p and playing fields. The parkand foreshores of Coogee Beac Maroubra Beach are now imgated by 100% rocycled water.



NOW WE THE TRACKING Council is accelerating its thee planting through a variety of program uniounding Planet White to which saw 4.400 established these and 28.000 undestrokey strinubs, grasses and groundcovers planted in 28.000 undestrokey strinubs, grasses and groundcovers planted in 2023 and 2024 as part of a State Government grant. New Council planning contine large development on private property to include more treas. As an inner-city council with imited land area, increasing our cancey from 17% to 40% represents a challenge that we are continuing to tackies.

Frequently asked questions

What is the Environmental Levy?

Since 2004 ratepayers in Randwick City have paid a little bit more on their rates each year to go towards sustainability initiatives. This levy has delivered important improvements across our City and Council as see and to continue it.

 What is the rate peg?
 How do I work out how much counds in NSW separated by the period of the period o

Levy continues? As the psinocrometal Lary is an increase to your rates over and must apply to PAHT for apportant to vary rates increase six known as a special Pater thankowsky conducts a thorough assessment of applications the itemanese and community feedback. PAHT part or reject them. We are proposing to retain the Environmental Levy permanently in the rates base, rather than seeking approval for another 5-year timetran (as we have done previously).

Will my rates go up by 11.67% in real terms? No! This figure shows here

Not This figure shows how much Council's total rates income is proposed to increase in 2024/25 from a baseline on to Environmental Lany and no rate pag increase. As you're airases wild be the mandatory rate pag (estimated to be 5%).



What is Council's view?

What happens if the levy doesn't continue? Council will be verse of by about \$6M in annual funding. This means that the projects proposed in this information bookiet atther won't happen, be reduced in scale or delayed.



	OPTION 1 CONTINUE LEVY						OPTION 2 DISCONTINUE LEVY				
	Environments The levy will	I Levy and it fund important	rs continue pay is made perman it sustainability ce and projects.	Hent.	This option proposes discontinuing the Environmental Levy, Ratepayers would receive a small reduction in their rates, but Council will have to cancel, reduce or delay many sustainability projects.						
	reducing	ng water and pollution our oceans	Tackling climate change and reducing urban heat island effect		Conserving water and reducing pollution entering our oceans			at island effect			
	Public re and EV d	newables harging	Communication Sustains	ibility grants, ity workshops grams	Public re and EV of	newables harging	Sustaina communication and proj	bility grants, ity workshop prams			
	Completi whale us	ng coastal wal atching platfor	ikways including ms			ing coastal wal atching platfor	kways including ms				
What continuing/ discontinuing the	Residential ratepayers	\$101	\$1.95	\$0.28 per day	Residential ratepayers	-\$101	-\$1.95	-\$0.28			
levy will cost you	Business ratepayers	\$139	\$2.68	\$0.38	Business ratepayers	-\$139	-\$2.68	-\$0.38			
Overall rate increase (including/excluding Environmental Levy) over one year	11 67%		Overall cumulative increase for 2024/25 including: • Rate peg (assumed at 5%) • Continuing Environmental Levy		5.00%		Overall cumulative increase for 2024/25 including: • Rate peg (assumed at 5%) • Environmental Levy discontinued				
3	For resid	ential ratep	ayers - retai	ining levy	For resid	iential rate;	payers - cea	sing lovy			
1 min	Curro 2023	nt year -24	Year 1 2024-25 \$1,449 \$72 \$1,521		Current year 2023-24 \$1,449		Year 1 2024-25 \$1,469 \$72 \$1,521				
Average annual rate											
Annual rate increase rate peg											
Total average residential rates	\$1,44	9									
ENVIRONMENTAL LEVY	\$97		\$101		\$97		\$0				
Total average residential ates and Environmental Levy	\$1,54	6	\$1,622 NA		\$1,546		\$1,521				
Rates savings if levy not continued							-\$101				
Æ	For business ratepayers - retaining levy				For business ratepayers - ceasing levy						
EH	Currs 2023	nt year -4	Year 1 2024-5		Cum 2023	ent yoar	Year 1 2024-5				
Average annual rate			\$7,153				\$7,153				
Annual rate increase rate peg*	al rate increase		\$358				\$358				
Total average business rates	\$7,15	3	\$7,511		\$7,15	3	\$7,511				
ENVIRONMENTAL LEVY	\$133		\$139		\$133		50				
Total average business ates and Environmental Levy				\$7,28	6	\$7,511					
Rates savings if levy not continued			NA				-\$139				

our Long-Term Financial Plan 2023-33, adopted by Council in Suppresent 2023. The rate page (PART has not bee determined at the time of this publication, Any stratuce between the assumptions in the Long-Term Financial Plan "sectives Determined in the termined outcome."

Have your say

We are seeking your feedback on the Environmental Levy for 42 days from 7 November to 19 December 2023. You can obtain information about the Environmental Levy in the following ways: Electronically on Council's Your Say Randwick website www.yoursay.randwick.new.gov.au

www.yoursury.naraetex.traw.gov.au white copy aft the following locations: - Randwick Council Administration Building, Sonand Straw Bandwick - Lonel Boven Library, 669–673 Anzac Parade Marcubra - Margaret Martin Library, 1669–673 Anzac Parade Marcubra - Margaret Martin Library, 1609 Anzac Parade, Matraville - Madate Community Library, 203 Anzac Parade, Matraville

Survey Every Randeck: City rateosity will nocive a letter and surve in h Brown Randeck: City rateosity will nocive a letter and surve in using the supplied unique LRL and CR code, or complete the paper survey and mail backs to Council. Note you only need to complete one survey option. Telephone survey

We'll be phoning 750 randomly selected Randwick Ofly residents in November 2023 to seek your views. If we phone you, please consider taking part.

Online at Council's Your Say Randwick website www.yoursay.randwick.nsw.gov.au


- Via email to council@randwick.nsw.gov.au marked "Submission: Environmental Levy"
- In writing to Randwick City Council, "Submission: Environmental Levy", 30 Frances Street, Randwick NSW 2031.



Council staff will be at various locations during November and December to talk about the Environmental Levy.

14-16 November Margaret Martin Library, Level 1, Royal Randwick Shopping Centre, Randwick 21-23 November Pacific Square, Anzac Parade, Maroubra Junction

Scan the QR code or phone 9093 6000 for more dates and locations to drop by and see us. No appointment is required.





150 🚱 🙆 1300 722 542 randwick.nsw.gov.au



Page 30 of 33

Our plan for the future 2024-2029

What continuing the Environmental Levy will achieve

COMMUNITY EDUCATION AND ENGAGEMENT Budget: 54.5M - Sustainability workshops & coarses - Eco Living Festival - Marine & Coastal Discovery program - Sustainability educatio Tab/ Improvements

TuD' improvements • Environmental school grants • First Nations stewardship collaborations • Sustainability Street community program - Counsults

COASTAL Budget: \$5M • Coastal Walkway upgrades and enhancements, South Coogee, Lurine Bay and Little Bay to Kamay Botary Bay National Park • New Conce Build and New Gross Pollutant Traps (GPTs) and rain gardens to minimise pollution entering our oceans

 Crayweed and posidonia citizen science restoration Computer positionia offata-science restoration
 Sultan-CIMATE AND RESULTERAND Budget 55.5M - Organization - Source rouge batteries - Source rouge batteries

Guidalitamonup-restorts and businesses restorts and businesses

 Solar farm at DRU
 Other greening and
maintenance for cooler
town centres and
nesidential areas
 Community gardens
 Castle garden support Edible garden support in schools

BIODIVERSITY & HABITAT	ACTIVE TRANSPORT Budget: \$4M				
 Budget: \$2.5M Native and indigenous 	 North-south cycleway completion 				
planting and upkeep for town centres and residential areas	 First Nations walking trail, La Perouse 				
 WIRES Wildlife Rescue re-location & interpretive facilities 	 Sydney Great Coastal Walk – partnership with Walking Volunteers 				
Whale watching platforms	 EV Intrastructure partnerships and incentives 				
The planting on every verge	 End of trip facilities for cyclists and walkers 				
Revitalise Bunnerong Creek	 'Green grid' walking and cycling connections 				
Green roots and walls on new developments	OTHER				
Heffron Park welland	Budget: \$2M				
Expanded ClimateWatch citizen science trails	Landfill monitoring program				
	First Nations art trail				
WASTE AVOIDANCE Budget: \$1M	Sustainable markets				
Food waste avoidance, schools, cafes and restaurants	 Green living plan for public land developments 				
Circular Economy procurement	 Environmental sculptures on Coastal Walkway 				
Construction and demoiltion waste recovery initiative	Children's environmental art at Munda Street Reserve sustainability				
Randwick Collaboration Precinct	hub				

Note: The above projects show total budget allocations based on the next five years of the Environmental Levy Some of these projects will see longer than the years to achieve and will leavy be carred over and funded by the Levy in future years if required All projects field are subject to Council's usual contrasting engement and decision-making processes and are subject to change depending on circumating as all the time.

B. Attachment – Submissions verbatim

C. Attachment – Ratepayer survey free text

Randwick City Council 30 Frances Street Randwick NSW 2031 1300 722 542 council@randwick.nsw.gov.au www.randwick.nsw.gov.au

